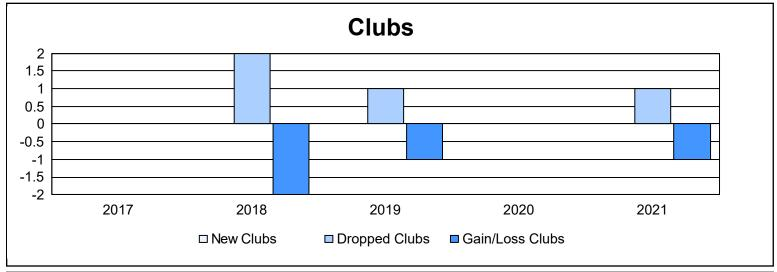
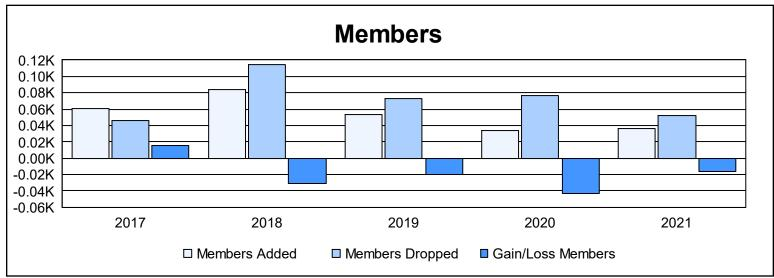
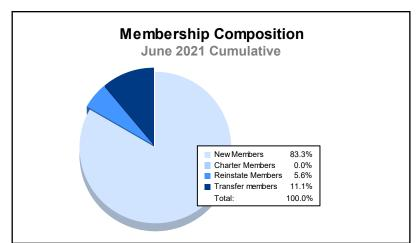
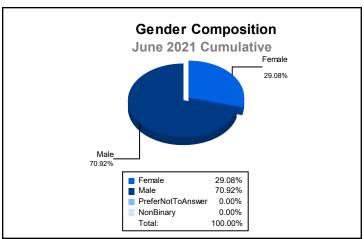
District 38 N As of June 2021 Cumulative

Year	New Clubs	Dropped Clubs	Gain/ Loss Clubs	New Members	Charter Members	Reinstate Members	Transfer Members	Total Member Added	Total Members Dropped	Gain/ Loss Members
2016-2017	0	0	0	59	0	1	1	61	46	15
2017-2018	0	2	-2	81	0	2	1	84	115	-31
2018-2019	0	1	-1	49	1	1	2	53	73	-20
2019-2020	0	0	0	20	1	0	13	34	77	-43
2020-2021	0	1	-1	30	0	2	4	36	52	-16
Average	0	1	-1	48	0	1	4	54	73	-19









MBR0065 Page 2 of 2 8/17/2021 9:40:52AM